

## SGM2241xQ Automotive, 40V, 300mA, Low Quiescent Current and Low Dropout Voltage Linear Regulator

#### **GENERAL DESCRIPTION**

The SGM2241xQ is a high voltage, low quiescent current and low dropout voltage linear regulator. It is capable of supplying 300mA output current with typical dropout voltage of 900mV. The operating input voltage range is from 2.5V to 40V and output voltage range is from 1.215V to 35V.

Other features include current limit and thermal shutdown protection. The SGM2241xQ is suitable for various automotive applications.

This device is AEC-Q100 qualified (Automotive Electronics Council (AEC) standard Q100 Grade 1) and it is suitable for automotive applications.

The SGM2241xQ is available in a Green MSOP-8 (Exposed Pad) package. It operates over an operating temperature range of -40°C to +125°C.

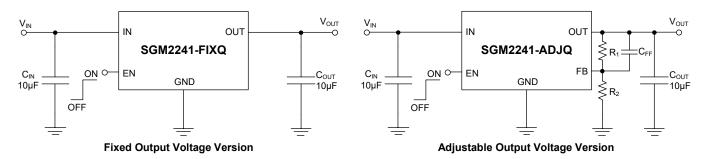
#### **APPLICATIONS**

Industrial Equipment
Automotive Applications
Battery-Powered Equipment
Medical Equipment

#### **FEATURES**

- AEC-Q100 Qualified for Automotive Applications
   Device Temperature Grade 1
  - $T_A = -40^{\circ}C$  to +125°C
- Operating Input Voltage Range: 2.5V to 40V
- Enable Pin Accept Voltages Higher than the Supply Voltage and up to 40V
- Fixed Output from 1.8V to 12V
- Adjustable Output from 1.215V to 35V
- 300mA Output Current
- Output Voltage Accuracy: ±1% at +25℃
- Low Quiescent Current: 3.2µA (TYP)
- Low Dropout Voltage:
   900mV (TYP) at 300mA, V<sub>OUT</sub> = 5.0V
- Current Limiting and Thermal Protection
- With Output Automatic Discharge
- Stable with Small Case Size Ceramic Capacitors
- -40°C to +125°C Operating Temperature Range
- Available in a Green MSOP-8 (Exposed Pad)
   Package

#### TYPICAL APPLICATION



**Figure 1. Typical Application Circuits** 

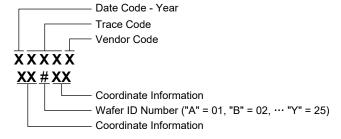
### **PACKAGE/ORDERING INFORMATION**

MODEL	PACKAGE DESCRIPTION	SPECIFIED TEMPERATURE RANGE	ORDERING NUMBER	PACKAGE MARKING	PACKING OPTION	
SGM2241-1.8Q	MSOP-8 (Exposed Pad)	-40°C to +125°C (T <sub>A</sub> )	SGM2241-1.8QPMS8G/TR	1EJPMS8 XXXXX XX#XX	Tape and Reel, 4000	
SGM2241-2.5Q	MSOP-8 (Exposed Pad)	-40°C to +125°C (T <sub>A</sub> )	SGM2241-2.5QPMS8G/TR	1EKPMS8 XXXXX XX#XX	Tape and Reel, 4000	
SGM2241-3.0Q	MSOP-8 (Exposed Pad)	-40°C to +125°C (T <sub>A</sub> )	SGM2241-3.0QPMS8G/TR	1ELPMS8 XXXXX XX#XX	Tape and Reel, 4000	
SGM2241-3.3Q	MSOP-8 (Exposed Pad)	-40°C to +125°C (T <sub>A</sub> )	SGM2241-3.3QPMS8G/TR	1B0PMS8 XXXXX XX#XX	Tape and Reel, 4000	
SGM2241-3.6Q	MSOP-8 (Exposed Pad)	-40°C to +125°C (T <sub>A</sub> )	SGM2241-3.6QPMS8G/TR	1EMPMS8 XXXXX XX#XX	Tape and Reel, 4000	
SGM2241-4.2Q	MSOP-8 (Exposed Pad)	-40°C to +125°C (T <sub>A</sub> )	SGM2241-4.2QPMS8G/TR	1ENPMS8 XXXXX XX#XX	Tape and Reel, 4000	
SGM2241-5.0Q	MSOP-8 (Exposed Pad)	-40°C to +125°C (T <sub>A</sub> )	SGM2241-5.0QPMS8G/TR	1B1PMS8 XXXXX XX#XX	Tape and Reel, 4000	
SGM2241-8.0Q	MSOP-8 (Exposed Pad)	-40°C to +125°C (T <sub>A</sub> )	SGM2241-8.0QPMS8G/TR	1EOPMS8 XXXXX XX#XX	Tape and Reel, 4000	
SGM2241-9.0Q	MSOP-8 (Exposed Pad)	-40°C to +125°C (T <sub>A</sub> )	SGM2241-9.0QPMS8G/TR	1EPPMS8 XXXXX XX#XX	Tape and Reel, 4000	
SGM2241-12Q	MSOP-8 (Exposed Pad)	-40°C to +125°C (T <sub>A</sub> )	SGM2241-12QPMS8G/TR	0UPPMS8 XXXXX XX#XX	Tape and Reel, 4000	
SGM2241-ADJQ	MSOP-8 (Exposed Pad)	-40°C to +125°C (T <sub>A</sub> )	SGM2241-ADJQPMS8G/TR	0UOPMS8 XXXXX XX#XX	Tape and Reel, 4000	

#### MARKING INFORMATION

NOTE: XXXXX = Date Code, Trace Code and Vendor Code.

#### MSOP-8 (Exposed Pad)



Green (RoHS & HSF): SG Micro Corp defines "Green" to mean Pb-Free (RoHS compatible) and free of halogen substances. If you have additional comments or questions, please contact your SGMICRO representative directly.

# Automotive, 40V, 300mA, Low Quiescent Current and Low Dropout Voltage Linear Regulator

#### SGM2241xQ

#### **ABSOLUTE MAXIMUM RATINGS**

IN, EN to GND	0.3V to 45V
OUT to GND	0.3V to 45V
FB to GND	0.3V to 45V
Package Thermal Resistance	
MSOP-8 (Exposed Pad), θ <sub>JA</sub>	48.5°C/W
MSOP-8 (Exposed Pad), θ <sub>JB</sub>	22.7°C/W
MSOP-8 (Exposed Pad), θ <sub>JC(TOP)</sub>	56.5°C/W
MSOP-8 (Exposed Pad), θ <sub>JC(BOT)</sub>	8.4°C/W
Junction Temperature	+150°C
Storage Temperature Range	65°C to +150°C
Lead Temperature (Soldering, 10s)	+260°C
ESD Susceptibility (1) (2)	
HBM	±6000V
CDM	±1000V

#### NOTES:

- 1. For human body model (HBM), all pins comply with AEC-Q100-002 specification.
- 2. For charged device model (CDM), all pins comply with AEC-Q100-011 specification.

#### RECOMMENDED OPERATING CONDITIONS

Supply Voltage Range, V <sub>IN</sub>	2.5V to 40V
Enable Input Voltage Range	0V to 40V
Input Effective Capacitance, C <sub>IN</sub>	0.5µF (MIN)
Output Effective Capacitance, Cout	1µF to 100µF
Operating Ambient Temperature Range.	40°C to +125°C
Operating Junction Temperature Range.	40°C to +150°C

#### **OVERSTRESS CAUTION**

Stresses beyond those listed in Absolute Maximum Ratings may cause permanent damage to the device. Exposure to absolute maximum rating conditions for extended periods may affect reliability. Functional operation of the device at any conditions beyond those indicated in the Recommended Operating Conditions section is not implied.

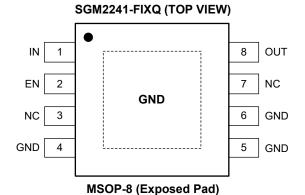
#### **ESD SENSITIVITY CAUTION**

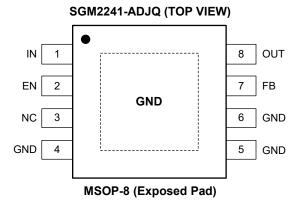
This integrated circuit can be damaged if ESD protections are not considered carefully. SGMICRO recommends that all integrated circuits be handled with appropriate precautions. Failure to observe proper handling and installation procedures can cause damage. ESD damage can range from subtle performance degradation to complete device failure. Precision integrated circuits may be more susceptible to damage because even small parametric changes could cause the device not to meet the published specifications.

#### **DISCLAIMER**

SG Micro Corp reserves the right to make any change in circuit design, or specifications without prior notice.

#### **PIN CONFIGURATIONS**

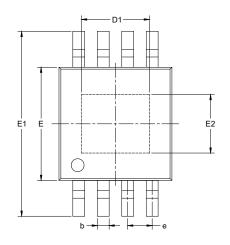


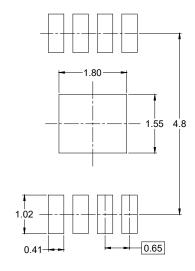


#### **PIN DESCRIPTION**

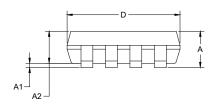
PIN	NAME	FUNCTION
1	IN	Input Supply Voltage Pin. It is recommended to use a 1µF or larger ceramic capacitor from IN pin to ground to get good power supply decoupling. This ceramic capacitor should be placed as close as possible to IN pin.
2	EN	Enable Pin. Drive EN high to turn on the regulator. Drive EN low to turn off the regulator.
3	NC	No Connection.
4, 5, 6	GND	Ground.
7	NC	No Connection (Fixed Version Only).
	FB	Feedback Voltage Input Pin (adjustable voltage version only). Connect this pin to the midpoint of an external resistor divider to adjust the output voltage. Place the resistors as close as possible to this pin.
8	OUT	Regulator Output Pin. It is recommended to use a ceramic capacitor with effective capacitance in the range of $1\mu F$ to $100\mu F$ to ensure stability. This ceramic capacitor should be placed as close as possible to OUT pin.
Exposed Pad	GND	Exposed Pad. Connect it to GND internally. Connect it to a large ground plane to maximize thermal performance. This pad is not an electrical connection point.

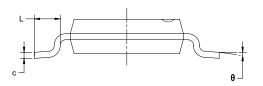
## **PACKAGE OUTLINE DIMENSIONS** MSOP-8 (Exposed Pad)





RECOMMENDED LAND PATTERN (Unit: mm)





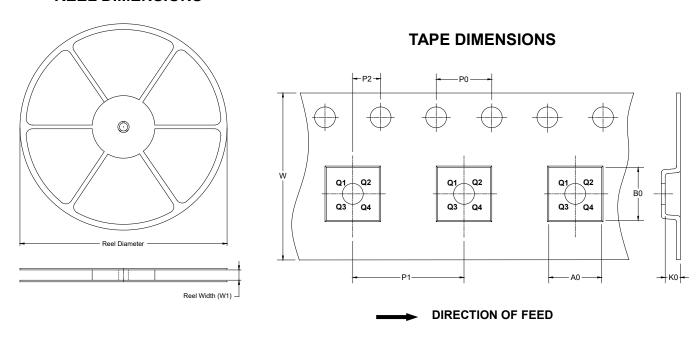
Symbol		nsions meters	Dimensions In Inches		
	MIN	MIN MAX		MAX	
Α	0.820	1.100	0.032	0.043	
A1	0.020	0.150	0.001	0.006	
A2	0.750	0.950	0.030	0.037	
b	0.250	0.380	0.010	0.015	
С	0.090	0.230	0.004	0.009	
D	2.900	3.100	0.114	0.122	
D1	1.700	1.900	1.900 0.067		
е	0.65 BSC		0.026 BSC		
Е	2.900	3.100	0.114	0.122	
E1	4.750	5.050	0.187	0.199	
E2	1.450	1.650	0.057	0.065	
L	0.400	0.800	0.016	0.031	
θ	0°	6°	0°	6°	

- Body dimensions do not include mode flash or protrusion.
   This drawing is subject to change without notice.



#### TAPE AND REEL INFORMATION

#### **REEL DIMENSIONS**

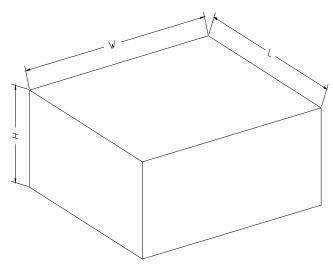


NOTE: The picture is only for reference. Please make the object as the standard.

#### **KEY PARAMETER LIST OF TAPE AND REEL**

Package Type	Reel Diameter	Reel Width W1 (mm)	A0 (mm)	B0 (mm)	K0 (mm)	P0 (mm)	P1 (mm)	P2 (mm)	W (mm)	Pin1 Quadrant
MSOP-8 (Exposed Pad)	13"	12.4	5.20	3.30	1.50	4.0	8.0	2.0	12.0	Q1

#### **CARTON BOX DIMENSIONS**



NOTE: The picture is only for reference. Please make the object as the standard.

#### **KEY PARAMETER LIST OF CARTON BOX**

Reel Type	Length (mm)	Width (mm)	Pizza/Carton		
13″	386	280	370	5	DD0002